ECOFUND

Global Equity

March, 2024

FUND'S DESCRIPTION



(\$)

Global Equity Fund with an Investment Strategy based on companies focused on sustainable development goals.

WHY INVEST IN OUR FUND?

1. Active Managed Global Equity Fund.

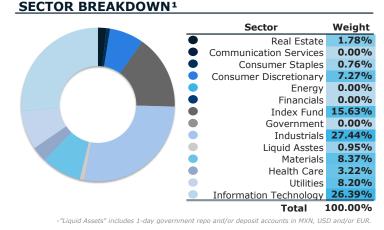
2. Fund's strategy based on companies following sustainable development goals i.e. mobility, energy efficiency, improved nutrition or preservation of natural resources. 3. To implement its strategy, the fund is unconstrained in regards to companies' market capitalization or country bias, in order to access companies with the best technological profile in line with principles listed above.

ACTINVER FUNDS

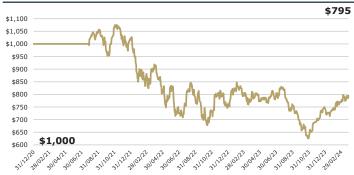
Ռ֎Ո	LOCAL	GLOBAL EQUITY										
"AL	LOCAL		NEARSHORING			GLOBAL					TEMATIK	
	ACTIVAR ACTICRE	ΜΑΥΑ	ACTIED	ACT1500	ACTIRVT	ESFERA	ACTGLCS	OPORT1	TEMATIK	DIGITAL	ROBOTIK ECOFUND	SALUD
	Active Management	·····	•		Ac	tive Managem	ent	+				

TOP 10 HOLDINGS¹

ID Price Vendor	Issuer	Sector	Weight
1ISP_CTEC_*	Global X CleanTech ETF	Funds	15.63%
1ASP_TOYT_N	Toyota Motor Corp	Consumer	4.98%
1ASP_XYL_*	Xylem Inc/NY	Industria	3.09%
1ASP_CDNS_*	Cadence Design Systems	Informati	2.99%
1ASP_MITS_N	Mitsubishi Electric Cor	Industria	2.81%
1ASP_LIN1_N	Linde PLC	Materials	2.77%
1ASP_NEE_*	NextEra Energy Inc	Utilities	2.73%
1ASP_WCN_N	Waste Connections Inc	Industria	2.64%
1ASP_ASML_N	ASML Holding NV	Informati	2.55%
1ASP_IFX_N	Infineon Technologies A	Informati	2.42%
		Total	42.60%

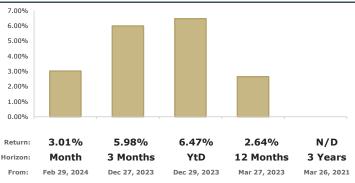


GROWTH OF HYPOTHETICAL \$1,000.00 USD²



MAR 27, 2024; IN USD, ABSOLUTE³

CURRENT RETURNS AS OF



Consider the investment objectives, risks, charges and expenses of

CALENDAR RETURNS: IN USD, ABSOLUTE³

CALLI			, IN O.										
Share Class B	Jan	Feb	Mar	Apr	May	Jun	Jul	Aug	Sep	Oct	Nov	Dec	YEAR
2024	-1.25%	4.66%	3.01%										6.47%
2023	9.04%	-3.58%	2.13%	-3.87%	-1.84%	5.18%	1.91%	-7.79%	-9.15%	-7.44%	9.80%	6.90%	-1.15%
2022	-13.01%	-0.98%	2.99%	-10.50%	1.24%	-12.05%	12.37%	-4.27%	-10.09%	4.67%	9.84%	-6.11%	-26.18%
2021								1.30%	-7.19%	9.54%	-4.95%	1.38%	-0.76%

Call Center (CAT) +52 55-1103-6699 Before investing please:

- Where to buy:
- Online Banking (e-Actinver)
- Online Broker (Bursanet)
- Actinver Brokerage Firm/Bank

the fund or annuity and its investment options. Contact Actinver for a free prospectus and, if available, summary prospectus containing this information. Read it carefully.

https://www.actinver.com/ecofund

Actinver

All data based on holdings as of Mar 27, 2024. The chart reflects a hypothetical \$1,000 USD investment (management and local taxes deducted, assumes reinvestment of dividends, coupons and/or capital gains calculated) calculated as of Mar 27, 2024. The should return and principal value of an investment will fluctuate so that an investor's shares, when sold or redeem, may be worth more or less than the original cost.

Investment return and principal value of an investment will fluctuate so that an investor's shares, when sold or redeem, may be Past performance and does not guarantee future results. Performance could be positive or negative. The Funds are regulated by Comisión Nacional Bancaria y de Valores (CNBV), local regulator for investment funds.

Asset

Management

Acostúmbrate a ganar más®

For more information, please visit: https://www.actinver.com/fondos

Actinver

Asset Management

Discretionary

KEY INFORMATION		
Share Class	В	(82.0 mp)
ID Price Vendor	52_ECC	FUND_B
ISIN	MX52OI	P0E0015
Term	Long-Te	erm
Rating	N/A	
Investor	Individual, Taxable	Legal Entity, Non-
Buy	Every busin	ess day
Sell	Daily	
Settlement Date	48 hrs.	
AUM's (mp)	107.59	